### God's Vowel & Consonant Digraphs, Trigraphs, and Quadgraphs

(An excerpt from the whole document)

Lesson 7
Prophet Pastor Anita Hiltz ©2020,2023,2024 All Rights
Reserved Worldwide



www.capitalg-ingodslovingworldmin.org

I give ALL of the glory to my Father God, the Lord Jesus Christ, and the Holy Spirit for the collection of books which He has written and for the illustrations and lessons He has created - ALL of which would not have been possible without Him. He instructed me to put the copyright in my name and I have obeyed. God's Loving World Ministries™ is a Christian Literacy organization whose mission is to teach remedial reading, writing, math, and English to English as a Second Language Learners FOR FREE.

#### Psalm 115:1

"1 Not to us, LORD, not to us but to your name be the glory, because of your love and faithfulness." (NIV)

The word "Digraph" has 2 parts: "di" meaning 2 and "graph" meaning written. A "digraph" means there are 2 written letters that make 1 spoken sound.

The word "Trigraph" has 3 parts: "Tri" meaning 3 and "graph" meaning written. A "Trigraph" means there are 3 written letters that make 1 spoken sound.

The word "Quadgraph" has 4 parts: "Quad" meaning 4 and "graph" meaning written. A "Quadgraph" means there are 4 written letters that make 1 spoken sound.


Every Vowel Diphthong with 2 vowels IS ALSO a Digraph. A problem arises with diphthongs because vowels come together in MORE THAN just groups of 2. For example: in the word "beau" which makes the long Oo sound. We choose NOT to use the term "diphthong," because it is VERY confusing to people. Instead, we group them all together under one of three terms: - Vowel and Consonant Digraphs, Trigraphs, or Quadgraphs.

These are the most common digraphs, trigraphs, and quadgraphs. The more familiar you make yourself with words that have these letters and sounds and in what words they do occur, the more you will remember them.

The more you read them, the more fluent you will become as a reader-meaning you will read accurately, smoother, and faster.

Other Lessons to look for:
R-Controlled Vowels
&
Double Letter R-

Controlled Vowels.



### OE as in "Hoe" = Long Oo with Silent Ee

Here are some words with the Digraph OE as in "Hoe" = Long Oo with a silent Ee.

Beginning

Medial/Middle

**Ending** 

<u>goe</u>s

J<u>oe</u>

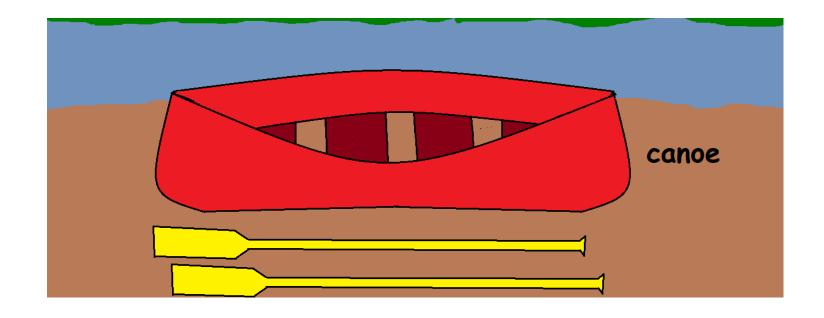
t<u>oe</u>

d<u>oe</u>

w<u>oe</u>

f<u>oe</u>

ob<u>oe</u>



OE as in "Canoe" = the "oo," sound as in zoo.

Here are some words with the Digraph OE as in "Canoe" = the "oo" sound as in "zoo."



<u>Beginning</u>

Medial/Middle

**Ending** 

sh<u>oe</u> resh<u>oe</u> horseshoe

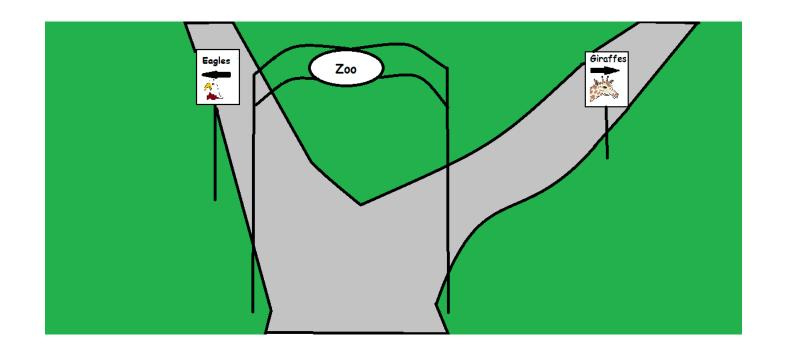


OI as in "oil" = the "oy" sound as in "boy."

Here are some words with the Digraph OI as in "oil" = the "oy" sound as in "boy."



<u>Beginning</u>	<u>Medial/Middle</u>	<b>Ending</b>
oily oink oiled oilcan oilcloth	toil loin coil void boil foil coin join point	k <u>oi</u> p <u>oi</u>




# 00 as in "Zoo."

#### Here are some words with the Digraph <u>OO</u> as in Zoo



Beginning	Medial/Middle	<b>Ending</b>
<u>oo</u> ps	b <u>oo</u> t	† <u>oo</u>
<u>oo</u> ze	† <u>oo</u> †	C <u>00</u>
<u>oo</u> dles	h <u>oo</u> t	w <u>oo</u>
	c <u>oo</u> p	<u>goo</u>
	h <u>oo</u> p	m <u>oo</u>
	l <u>oo</u> m	
	r <u>oo</u> m	
	s <u>oo</u> n	
	m <u>oo</u> n	
	f <u>oo</u> d	
	m <u>oo</u> d	
	r <u>oo</u> f	
	m <u>oo</u> se	
	l <u>oo</u> se	



00 as in "Book."

Here are some words with the Digraph <u>OO</u> as in B<u>oo</u>k

**Beginning** 

Medial/Middle

**Ending** 

l<u>oo</u>k

cook


rook

t<u>oo</u>k

n<u>oo</u>k

crook

br<u>oo</u>k



OO as in "Wood."

Here are some words with the Digraph <u>OO</u> as in Wood

Beginning

Medial/Middle

**Ending** 

wood

<u>goo</u>d

hood

st<u>oo</u>d

w<u>oo</u>den

hooded

plyw<u>oo</u>d

redw<u>oo</u>d



## 00 as in "Foot."

Here are some words with the Digraph  $\underline{OO}$  as in  $\underline{Foot}$ 

Beginning

Medial/Middle

**Ending** 

f<u>oo</u>tball

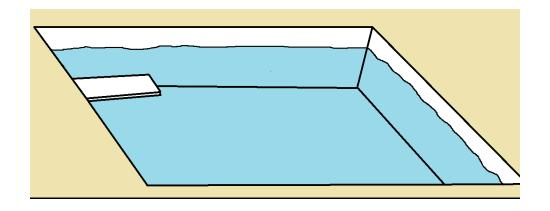
f<u>oo</u>trace

foothills

f<u>oo</u>tbath

f<u>oo</u>tings

f<u>oo</u>tloose



## OO as in "Pool."


### Here are some words with the Digraph <u>OO</u> as in P<u>oo</u>l

Beginning

Medial/Middle

**Ending** 

tool
cool
school
cooler
coolant
carpool




<u>OO</u> as in "Flood" = like Short "u" sound "uh" Here are some words with the Digraph <u>OO</u> as in Flood = Short "u" sound "uh"

Beginning


Medial/Middle

**Ending** 

bl<u>oo</u>dy bl<u>oo</u>dlight



Long OO as in "Brooch."



OU = Silent Oo and Short
Uu as in "Curious" = Silent
Oo with a Short Uu sound
like in the word "us."

Here are some words with the Digraph OU as in "Curious" = Silent Oo with a Short Uu sound like in the word "us."

<u>Beginning</u>	<u>Medial/Middle</u>	<b>Ending</b>
	seri <u>ou</u> s vari <u>ou</u> s obvi <u>ou</u> s omin <u>ou</u> s tenu <u>ou</u> s pomp <u>ou</u> s envi <u>ou</u> s luminous	
	idiffiii <u>od</u> 3	

#### Lord Jesus the Christ,

I've made so many mistakes I must confess.

I repent of them now and turn from them.

I no longer want that mess.

Lord Jesus, I believe you are the Son of God and believe in your resurrection.

I want to be a child of God and receive your love and affection.

Lord Jesus the Christ be my Savior.

Come into my heart.

Cleanse me now of all unrighteousness and give me a brand-new start.

I ask for the baptism of the Holy Spirit. and the baptism by Holy fire too.

I WANT to be changed and to do the RIGHT things I need help from you.

Please help me to read, write, and do my math.

I want to start learning today.

I want my life to take a turn and start in a whole new way.

Thank you, Lord Jesus, for helping me to learn.

I KNOW you can help make my ability, greater than anyone ever imagined and bring back my self-respect and dignity.

I ask this in the name of the Lord Jesus the Christ.

I say "Amen" and make it sure.

Now I'll start learning the RIGHT way.

I KNOW Lord Jesus, YOU are the door.

AMEN!

What should you do now as a new Christian?

You should also be baptized by immersion, meaning that you're dunked totally under the water, you are dunked and brought right back up, that's the way Christ was baptized and we're supposed to follow HIS example of what to do. So, be baptized by immersion and then ask the Lord where you should be going to church. What is the church that He would like you to go to?

#### Brought to you by:

God's Loving World Ministries™
"Planting Seeds To Teach A Man To READ,

So He Can Learn For A Lifetime!"™



www.capitalg-ingodslovingworldmin.org